Research on Ageing

Dr Stephen Jacobs

The School of Nursing The University of Auckland



THE UNIVERSITY OF AUCKLAND FACULTY OF MEDICAL AND HEALTH SCIENCES

Research Work Streams

Institute of Healthy Ageing

Rehabilitation, Ageing and Clinical Studies

Waikato District Health Board

Rehabilitation Mental Health of Older People Community Workforce **Best Practice**

How old will you be in 2050

Age now	Your generation	Age in 2050	
13 – 22 (DOB: 1996 – 2005)		45 to 54	
23 – 32 (DOB: 1995 – 1986)	Generation Y (1982 to 1995)	55 to 64	
33 – 42 (DOB: 1985 – 1976)		65 to 74	
43 – 52 (DOB: 1975 – 1966)	Generation X (1961 to 1981)	75 to 84	
53 – 62 (DOB: 1965 – 1956)	\mathbf{D} above because (40.45 to 40.00)	85 to 94	
63 – 72 (DOB: 1955 – 1946)	Baby boomers (1945 to 1960)	95 to 104	
73 – 82 (DOB: 1945 – 1936)	Silent generation	105 to 109	
83– 92 (DOB: 1935 – 1926)		110 to 119	

GOALS AND



COORDINATION &

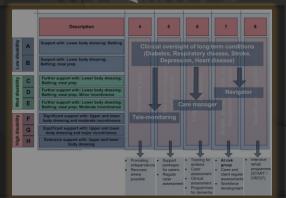
SMENT / REVIEW

Change drivers

WORKFORCE



PATHWAYS



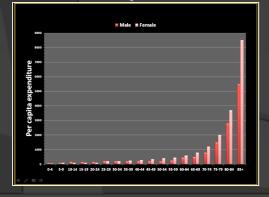
Age-group	2001		2011		Change 2001-11	
	N (000s)		N (000s)		N (000s)	
0-4	281		258		-23	
5-14	597		564	13	-33	
15-24	534	14	640		+106	+20
25-34	549	14	522	12	-27	
35-44	604	16	586	14	-18	
45-54	507	13	613	14	+106	+21
55-64	350		489	12	+139	+40
65-74	252		314		+56	+22
75+	210		263		+53	+25
TOTAL	3,884	99	4,249	99	+365	+9

Consumer expectations



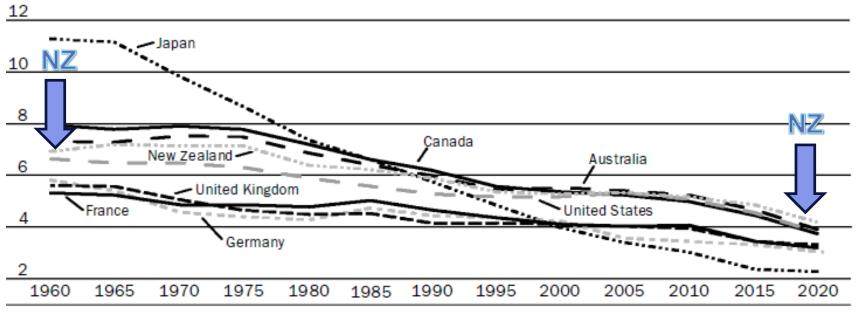
Change drivers





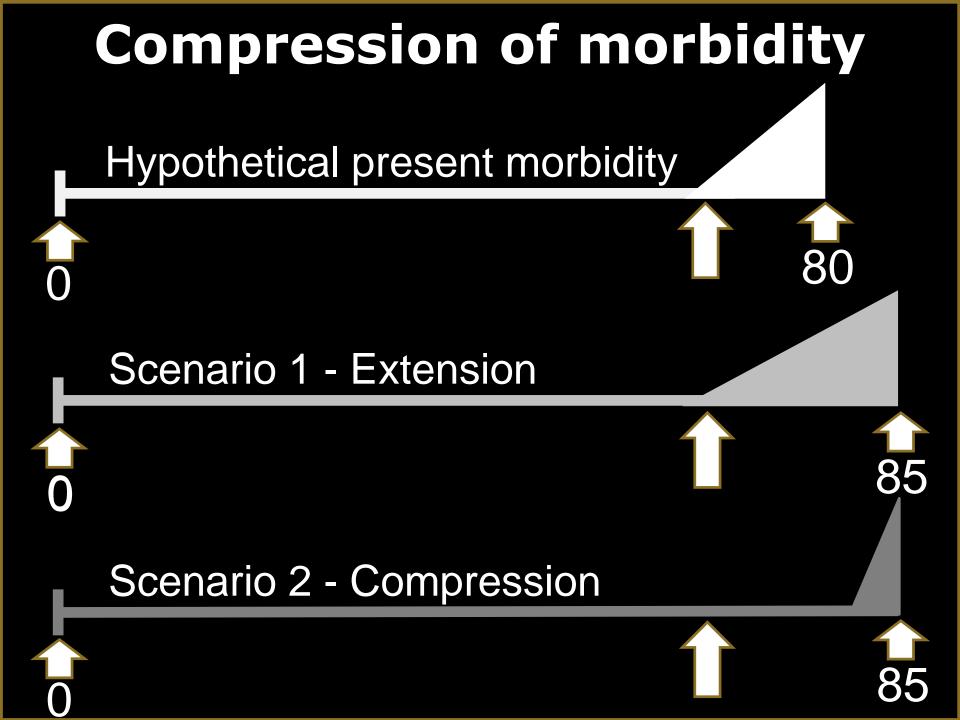
Number Of Potential Workers Per Elderly Person In Eight Countries, 1960-2020

Ratio of persons ages 15-64 to persons age 65 and older

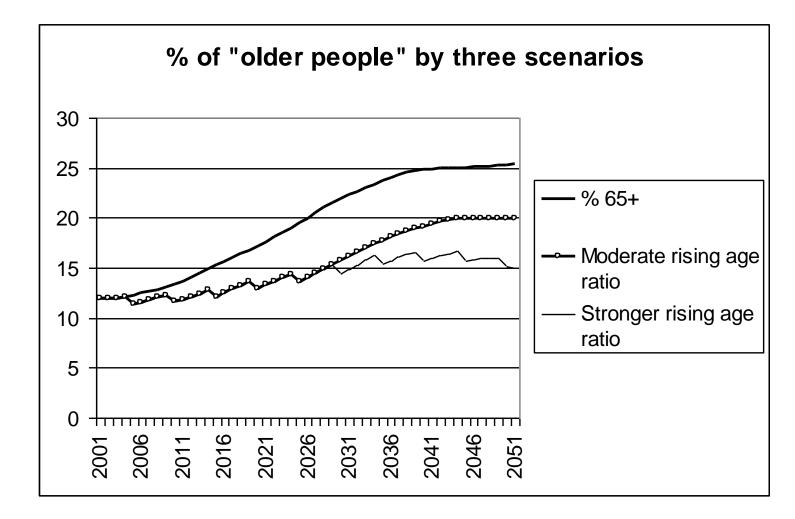


SOURCE: United Nations Demographic Indicators 1950-2050 (data diskette, 1998 revision), medium estimate.

what if we do get it right



Impact of a healthier population



The moderate rising age ratio lifts the 65 year age group by one year every five years through to a cut-off point of 70 and over (2005 66+, 2010 67+ until age 70). The stronger rising age ratio keeps lifting this cut-off point to 75, a point reached in 2050.

more older people less workers

pressure on costs

significant value age brings

...and potential to get it right





rehabilitation

Vibration training Trial

espiratory

tria

2

FES / MT trial

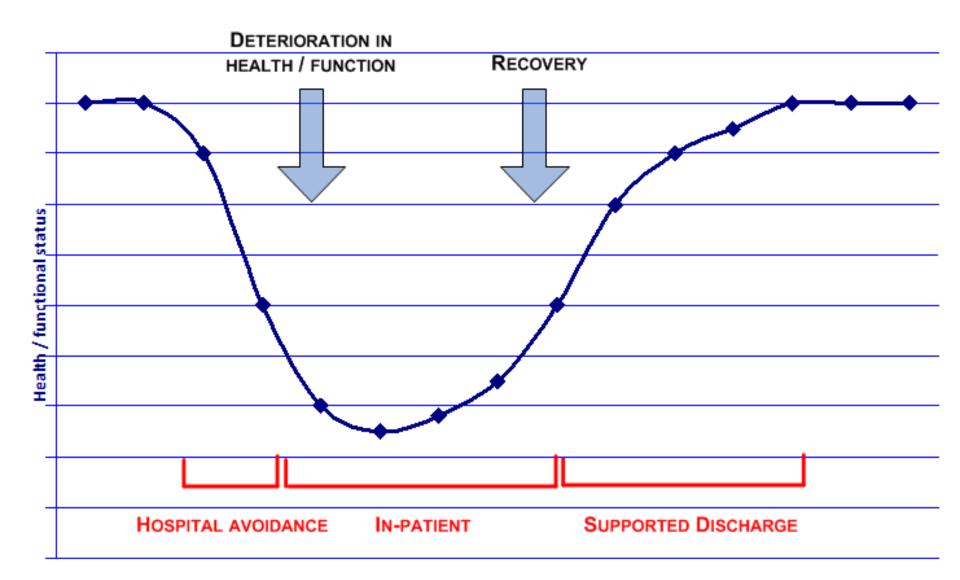
Humeral fracture study

Restricted weight bearing

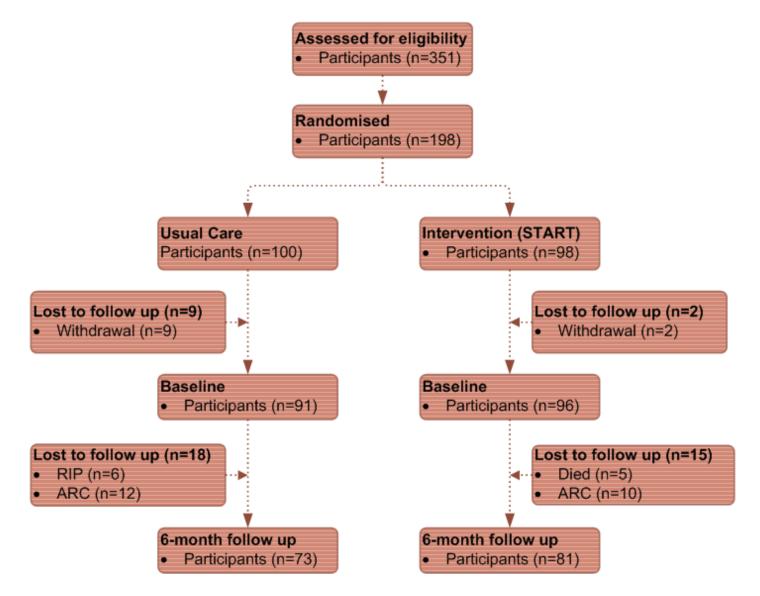


Supported Discharge Teams in NZ

- Waikato DHB launched START (Supported Transfer & Accelerated Rehabilitation Team), Nov 2010
- Canterbury DHB to introduce supported discharge team in 2013

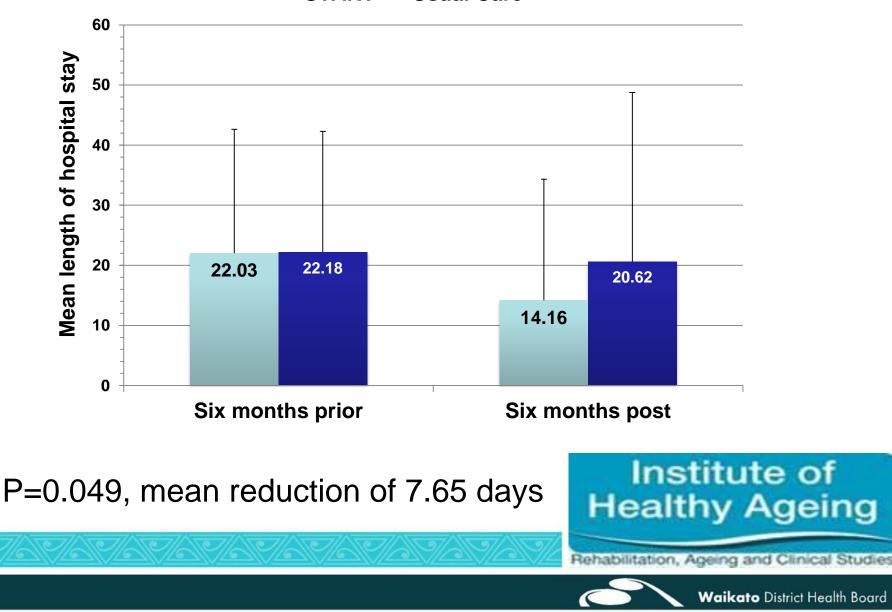


Consort diagram



Inpatient pre and post trial registration

START Usual Care





vulnerability study

Risks to define vulnerable

HOSPITAL ENDRANCE

Risk of entry to residential care

Possible Indicators	Hazard Ratio	Lower Cl	Upper Cl	p-value
Prevalence of inadequate meals	2.18	1.15	4.13	0.0166
Prevalence of dehydration	1.74	1.04	2.92	0.0347
Prevalence of social isolation	1.86	1.11	3.11	0.0190
Prevalence of delirium	3.65	2.16	6.18	0.0000
Prevalence of negative mood	2.17	1.29	3.65	0.0034
Status of family care using CRA	1.07	1.03	1.11	0.0006
Prevalence of ADL/rehab potential with no therapies	0.38	0.20	0.71	0.0027
Failure to improve/incidence of decline in ADL	11.07	2.57	47.74	0.0013

Risks...

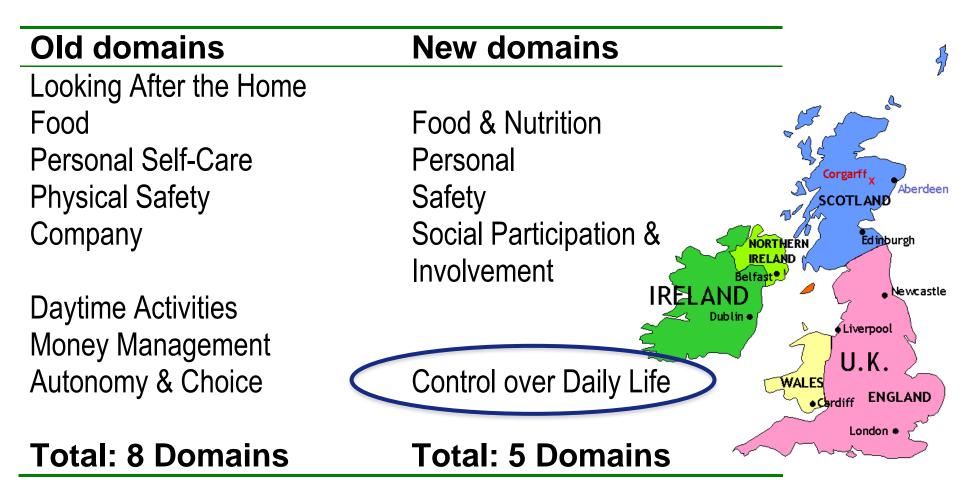
- Combined predictive risk tool (CMDHB) hospital admission
- Supported discharge teams (Waikato/Canterbury) – hospital readmission
- Falls risks indicators STRATIFY
- Support needs CMNZ-II
- Nutritional risk (MNA)
- Carer support risk (CRA)
- Financial risk tool (ERI)

oto oto oto

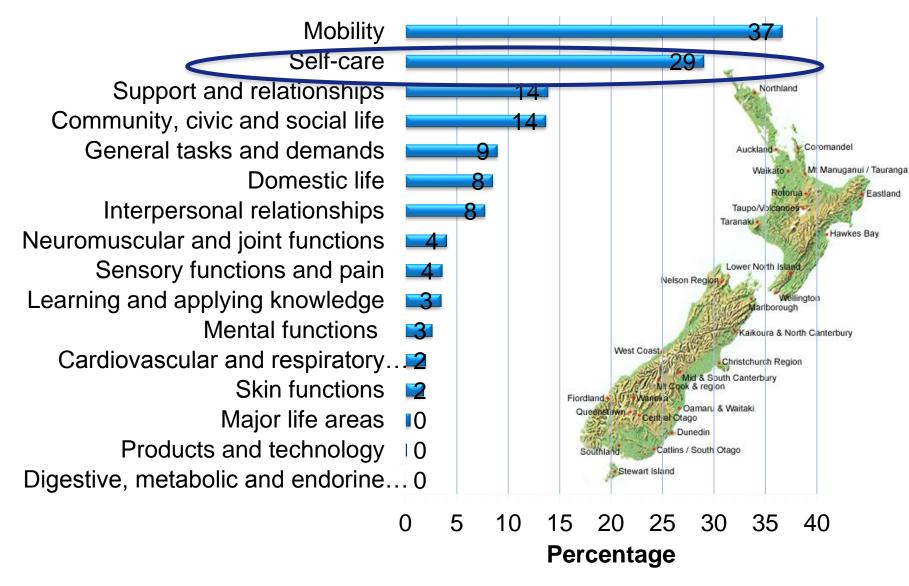
does high risk define vulnerable

or is something missing

Social care outcomes for older people (Netton et al, 2002)



Alignment of older person goals with ICF



IN-TOUCH, 2010, n=5,500

A sense of control... In a US institution (Langer, 1983)

One group received speeches from manager around staff being responsible for their lives 71% deteriorated functionally within 3 weeks

another received speeches from manager around individual responsibility. Encouraged to make decisions and given responsibility for something outside

93% showed improvement in self care, became happier and more active.

Does 'vulnerable' mean:

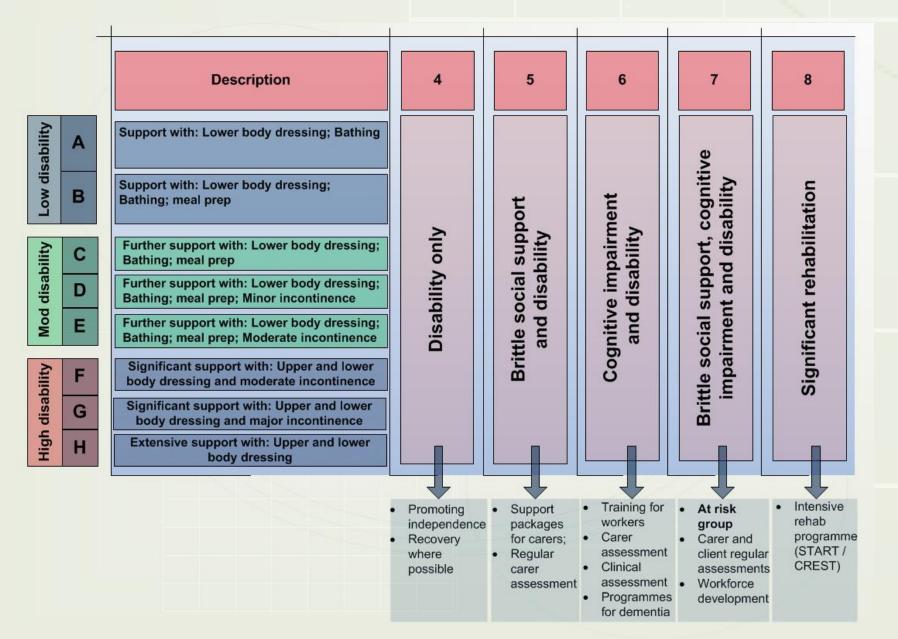
Losing control Losing independence Losing autonomy



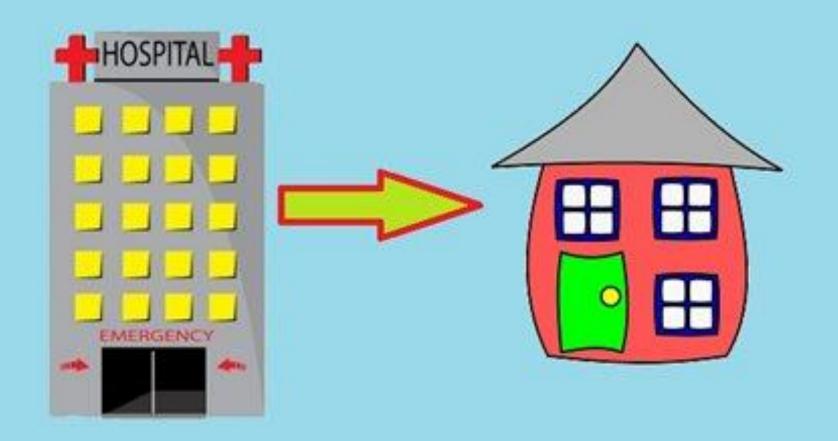
Non-complex

	Lead	Description	Sub group	Descriptor	Inputs	Focus
	Housework only (1)	Supervision/Assistance/Set-up help required with 'Housework' – includes doing dishes, dusting, making beds, tidying up, laundry	Α	Stable	? Discontinue	Re-prioritisation of HCSS funds
House	House	Note. Multiple DHBs have discontinued supporting this service. Clients require Community Services Card	В	Enhanced coordination required	Oversight from primary care	Re-prioritisation of HCSS funds
Shopping & Housework (2)	oing & vork (2)	Supervision/assistance with: (i) stairs (how a full flight of 12-14 stairs is managed; OR (ii) Mobility (moving around on one level); OR (iii) preparing meals (planning, assembling,	Α	Stable, no allied health required	Mean 1.2 hrs SW per week; 3/12 reviews Advanced Support Worker; & RN 12/12 contact assessment	Cost effective delivery whilst identifying changing needs
	Shopi Housev	cooking, setting out); OR weekly grocery shopping (compiling lists, transport, purchasing, storage) Note . Clients require Community Services Card	В	Unstable conditions OR acutely unwell OR allied health required	Mean 2.2 hrs SW per week; Graduated reduction in SW inputs; 3/12 review by RN/ OT/PT	Maximising independence; Discharge or reduce visits
Personal care & Shopping & Housework (3)	al care ping & vork (3)	Supervision/assistance with showering / bathing – full shower/bath including transfers in/out bath / shower. Includes combing hair,	Α	Stable, no allied health required	Mean 3hs SW per week; 3/ 12 reviews by Advanced Support Worker; 12/12 review by RN	Cost effective delivery of responsive service
	Person & Shop Housev	brushing teeth, applying make-up, washing and drying face and hands	В	Unstable conditions OR Acutely unwell OR allied health required	Mean 4hs SW per week; 3/ 12 reviews by RN/OT/PT; Liaison with specialist services	Identifying changing needs and appropriate response

Complex







Hospital to home

Research on Older People in NZ

- https://acaa.aut.ac.nz/current-research
- http://gerontology.org.nz/newsevents/
- https://www.otago.ac.nz/care/otago689015.pdf
- <u>http://www.superseniors.msd.govt.nz/documents/f-msd17567-</u> <u>bibliography-14-fa-web.pdf</u>
- <u>https://www.canterbury.ac.nz/engineering/schools/mathematics-statistics/research/nzhealth-ageing/</u>
- <u>https://www.mentalhealth.org.nz/assets/Dig-deeper/Ageing-and-</u> <u>Dementia-WDHB-2014.pdf</u>
- <u>https://www.waikatodhb.health.nz/learning-and-research/centres-of-learning-and-research/institute-of-healthy-ageing/</u>
- https://nzdementia.org/
- <u>http://www.alzheimers.org.nz/our-voice/new-zealand-data</u>
- <u>https://tearairesearchgroup.org/</u>

Conclusion

What research do you want to see done?

Nurse Wellbeing